


This Maytag® french door refrigerator is made with heavy-duty components and features that deliver the right kind of cold exactly where it's needed. Fingerprint resistant stainless steel keeps this fridge looking as good on the outside as it works on the inside. With the touch of a button, the PowerCold® feature quickly chills down the refrigerator. The temperature-controlled Wide-N-Fresh<sup>™</sup> deli drawer provides the perfect place to keep deli items so they stay fresh longer. And when it comes to durability, this french door refrigerator has stainless steel handles to give you something hardy to grab on to, while the 10-year limited parts warranty<sup>1</sup> on the compressor means you can count on it hold the cold for years.

Top Features
PowerCold™ Feature
Temperature-controlled Wide-N-Fresh™ deli drawer
BrightSeries™ LED Lighting
Manuals & Literature:

Energy Guide



Use and Care Guide 🗰 Warranty Information

Maytag® 36- Inch Wide French Door Refrigerator
with PowerCold® Feature - 25 Cu. Ft.

## MFI2570FEZ

Available Finishes/Colours

	MFI2570FEB Black MFI2570FEZ FingerPrint Resistant Stair	less Stee
Dimer	isions	
Depth		35 1/4
Heigh	t	70 1/8

Width	35 5/8		
AHAM Volumes And Shelf Area	a		
Freezer Volume (Cu Et)	6 70		

Freezer volume (Cu Ft)	0.70
Refrigerator Volume (Cu Ft)	18.00

Configuration and Overview         Advance Foam Insulation       99.9% lower         Global Warming         Potential and         Better Energy         Performance         Counter Depth       No			
Advance Foam Insulation	Global Warming Potential and Better Energy		
Counter Depth	No		
Number of Doors	3		
· · · · · · · · · · · · · · · · · · ·			

# Compatibility Connectivity No Works With No

### Details

Advance Foam Insulation



## MFI2570FEW White

Details	
Cooling Type	Single Evaporator
Counter Depth	No
Door Style	Contour

Controls		
Control Type	Electronic	
Air Filter Indicator/Reset	No	
Automatic Defrost	Yes	
Verrouillage des commandes	Yes	
LCD Touch Screen	No	
Door Ajar/Open Alarm	Yes	
Control Lockout	Yes	
Max Cool/Fast Cool	Yes	
Water Filter Indicator/Reset	Yes	



Because Whirlpool Corporation policy includes a continuous commitment to improve our products, we reserve the right to change materials and specifications without notice. Dimensions are for planning purposes only. For complete details, see Installation Instructions packed with product. Specifications subject to change without notice.



# French Door w/Ice Dispenser Refrigerator

## PRODUCT MODEL NUMBERS

### MFI2570FE

**Electrical:** A 115-volt, 60 Hz, AC-only 15- or 20-amp fused, grounded electrical supply is required. It is recommended that a separate circuit serving only your refrigerator and approved accessories be provided. Use an outlet that cannot be turned off by a switch. Do not use an extension cord.

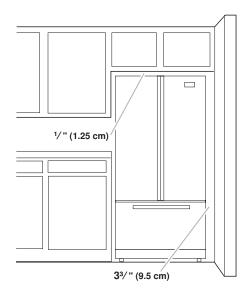
Water: A cold water supply with water pressure between 35 and 120 psi (241 and 827 kPa) is required to operate the water dispenser and ice maker. If you have questions about your water pressure, call a licensed, qualified plumber.

**NOTE:** If the water pressure is less than what is required, the flow of water from the water dispenser could decrease or ice cubes could be hollow or irregular shaped.

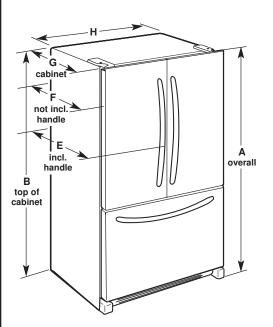
**Reverse Osmosis Water Supply: IMPORTANT:** The pressure of the water supply coming out of a reverse osmosis system going to the water inlet valve of the refrigerator needs to be between 35 and 120 psi (241 and 827 kPa).

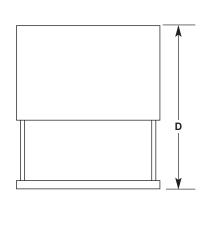
If a reverse osmosis water filtration system is connected to your cold water supply, the water pressure to the reverse osmosis system needs to be a minimum of 40 to 60 psi (276 to 414 kPa).

## LOCATION REQUIREMENTS



## **PRODUCT DIMENSIONS**





Model Size	Height - Overall "A"	Height - Top of Cabinet "B"	Depth - Door Open 90° "C"	Depth - Drawer Open "D"	Depth - With Handles "E"	Depth - Without Handles "F"	Depth - Cabinet Only "G"	Width - Cabinet "H"
24.7 cu. ft	70¹/8" (178.1 cm)	68 <sup>5</sup> /8" (174.3 cm)	48" (121.9 cm)	54" (137.2 cm)	35 <sup>1</sup> / <sub>4</sub> " (89.5 cm)	32 <sup>7</sup> /8" (83.5 cm)	29" (73.7 cm)	35 <sup>5</sup> /8" (90.5 cm)

**IMPORTANT:** This refrigerator is designed for indoor, household use only.

To ensure proper ventilation for your refrigerator, allow for a  $\frac{1}{2}$ " (1.25 cm) of space on each side and at the top. Allow for a 1" (2.54 cm) space behind the refrigerator. If your refrigerator has an ice maker, allow extra space at the back for the water line connections. When installing your refrigerator next to a fixed wall, leave a  $3\frac{3}{4}$ " (9.5 cm) minimum space between the refrigerator and wall to allow the door to swing open.

**NOTE:** This refrigerator is intended for use in a location where the temperature ranges from a minimum of  $55^{\circ}F$  ( $13^{\circ}C$ ) to a maximum of  $110^{\circ}F$  ( $43^{\circ}C$ ). The preferred room temperature range for optimum performance, which reduces electricity usage and provides superior cooling, is between  $60^{\circ}F$  ( $15^{\circ}C$ ) and  $90^{\circ}F$  ( $32^{\circ}C$ ). It is recommended that you do not install the refrigerator near a heat source, such as an oven or radiator.